

Please write clearly in	n block capitals.	
Centre number	Candidate number	
Surname		
Forename(s)		
Candidate signature	I declare this is my own work.	_

GCSE COMBINED SCIENCE: TRILOGY

Foundation Tier Physics Paper 1F

Time allowed: 1 hour 15 minutes

Materials

For this paper you must have:

- a ruler
- a scientific calculator
- the Physics Equations Sheet (enclosed).

Instructions

- Use black ink or black ball-point pen.
- Pencil should only be used for drawing.
- Fill in the boxes at the top of this page.
- Answer all questions in the spaces provided.
- If you need extra space for your answer(s), use the lined pages at the end of this book. Write the question number against your answer(s).
- Do all rough work in this book. Cross through any work you do not want to be marked.
- In all calculations, show clearly how you work out your answer.

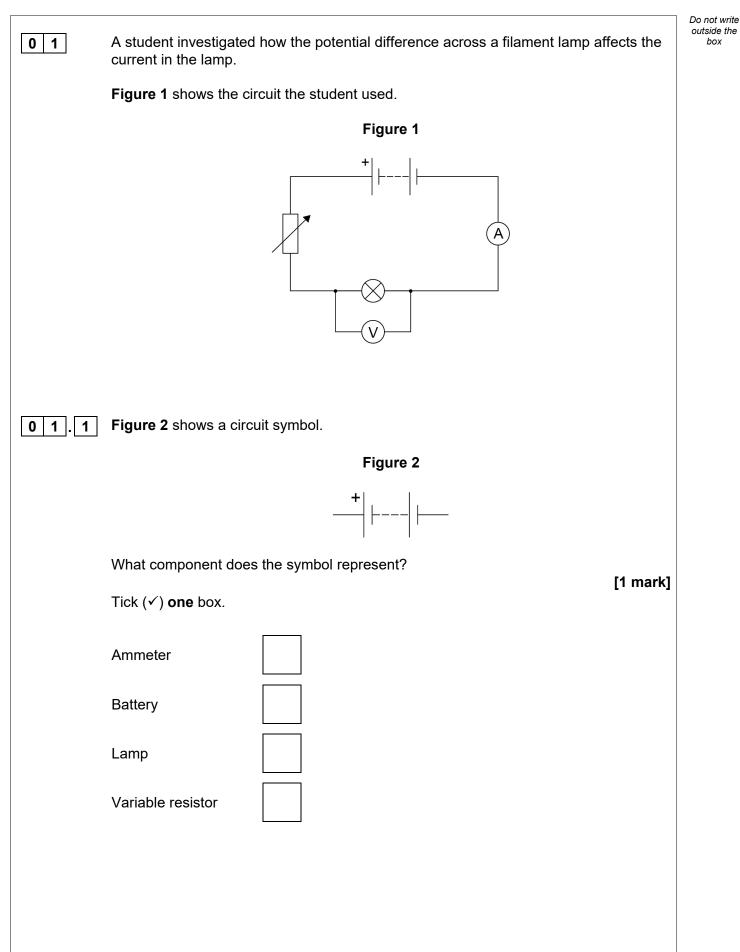
Information

- The maximum mark for this paper is 70.
- The marks for questions are shown in brackets.
- You are expected to use a calculator where appropriate.
- You are reminded of the need for good English and clear presentation in your answers.



For Examiner's Use			
Question	Mark		
1			
2			
3			
4			
5			
6			
TOTAL			







0 1.2	Which component from Figure 1 did the student use to adjust the potential difference	Do not write outside the box
	across the lamp? [1 mark]	
0 1.3	When the voltmeter was not connected to the circuit it gave a reading of 0.4 volts.	
	How can the student correct all the readings taken from the voltmeter?	
	[1 mark] Tick (✓) one box.	
	Add 0.4 volts to each reading	
	Divide each reading by 0.4 volts	
	Multiply each reading by 0.4 volts	
	Subtract 0.4 volts from each reading	
	Question 1 continues on the next page	



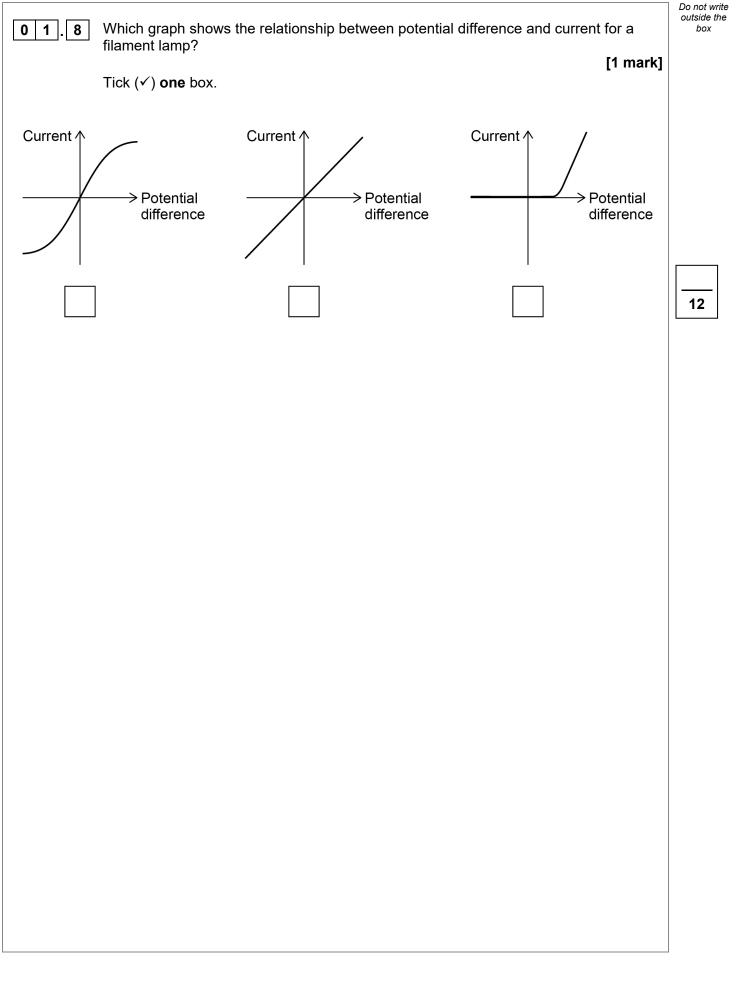
Turn over 🕨

0 1.4	The student recor	ded three values of curre	ent for ea	ach poter	ntial diffe	rence.	Do not writ outside the box
	Table 1 shows the	e results for 2.5 volts.					
		Та	ble 1				
		Potential difference	Cur	rent in a	mps		
		in volts	1	2	3		
		2.5	0.54	0.58	0.53		
	Calculate the mea	in current in the lamp.				[2 marks]	
		Mea	an currer	nt =		A	
0 1.5	Calculate the power of the lamp when the potential difference across the lamp was 4.8 V						
	The current in the lamp was 0.75 A						
	Use the equation:						
	power = potential difference × current [2 marks]						
	·						
			Power	=		W	



	of the lamp resistance of the lamp	and the	
	of the lamp		
	of the lamp		
	-		
		ilament lamp makes the temperatu	Ire
	decrease	increase	stay the same
	Each answer may be used	once, more than once or not at all.	[2 marks]
	Choose answers from the b	ox.	
1.7	Complete the sentence.		
		Resistance =	Ω
		current	[2 marks]
	1	resistance = current	
	Use the equation:		
	The current in the lamp was	0.75 A	
1.6	Calculate the resistance of was 4.8 V	the lamp when the potential differe	nce across the lamp






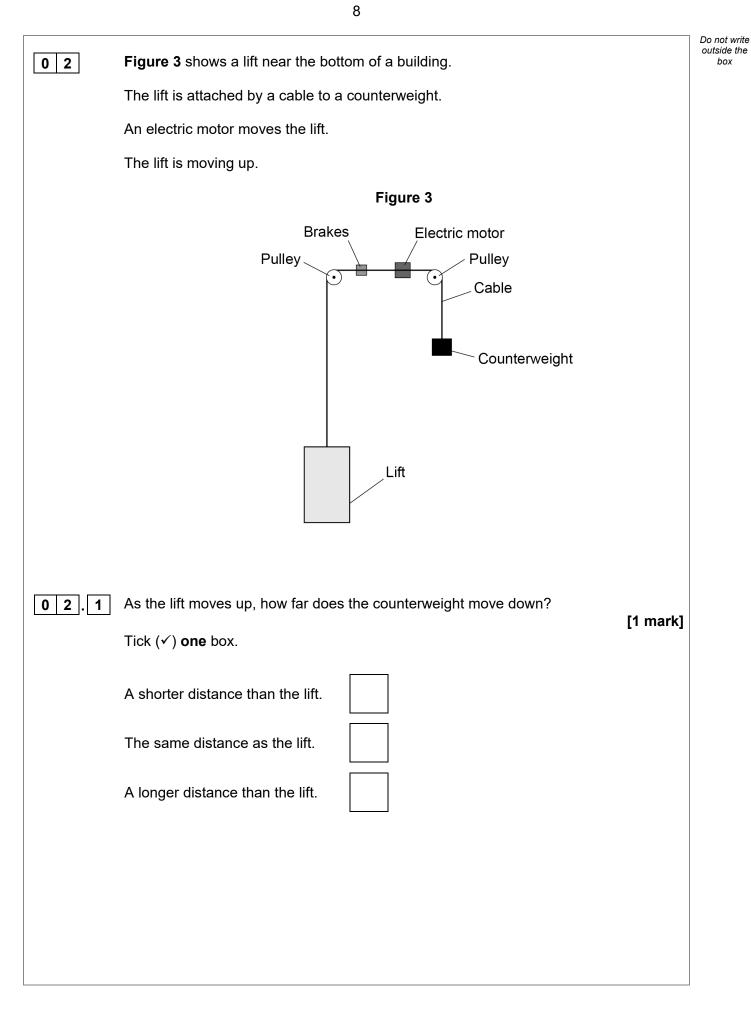


6

IB/M/Jun22/8464/P/1F









02.2	What happens to the gravitational potential energy of the counterweight as it moves down?	Do not write outside the box
	[1 mark] Tick (✓) one box.	
	It decreases	
	It stays the same	
	It increases	
02.3	Calculate the change in gravitational potential energy of the lift when it moves up 4.0 m	
	The mass of the lift is 1300 kg	
	gravitational field strength = 9.8 N/kg	
	Use the equation:	
	gravitational potential energy = mass × gravitational field strength × height [2 marks]	
	Change in gravitational potential energy = J	
	Question 2 continues on the next page	



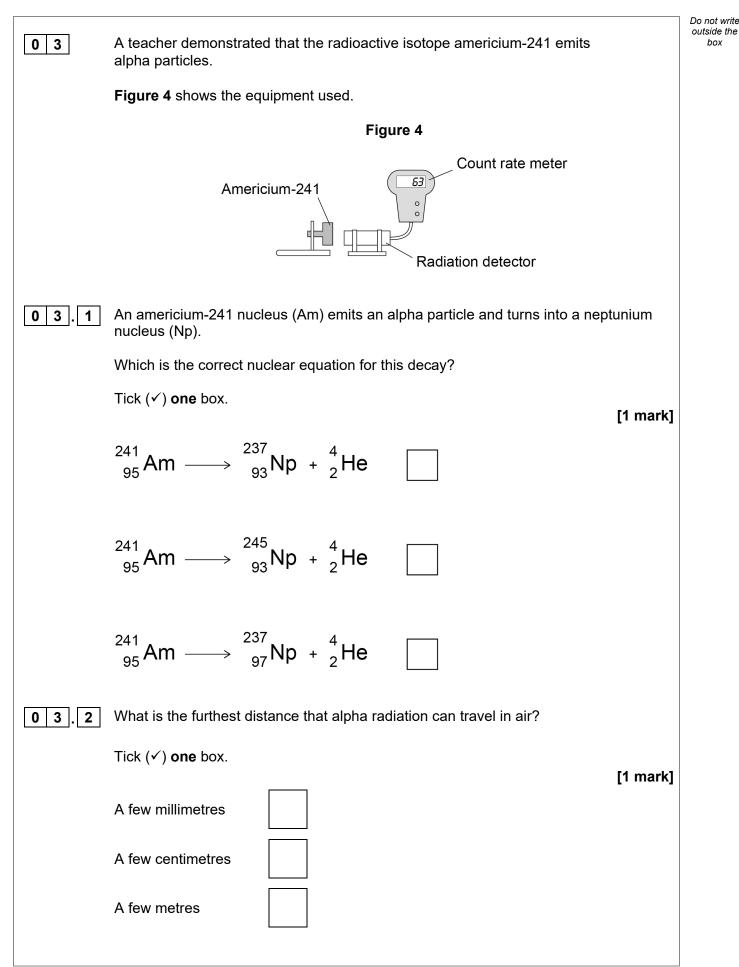
Turn over 🕨

0 2 . 4	Complete the sentences.		
	Choose answers from the bo	DX.	[2 marks]
	chemical	elastic potential	gravitational potential
	internal		kinetic
	Friction between the brakes a	and the cable causes the	e speed of the lift to decrease.
	As the speed decreases, the	ere is a decrease in the _	
	energy of the lift.		
	As the speed decreases, the	re is an increase in the $_$	
	energy of the brakes.		
) 2.5	The motor transfers different	amounts of energy each	time people use the lift.
	Tick (\checkmark) two boxes.	ount of energy transferred	l by the motor as the lift moves? [2 marks]
	Tick (✓) two boxes.		
	Tick (✓) two boxes. The distance moved by the li	ift	
	Tick (✓) two boxes. The distance moved by the li The height of the building	ift	

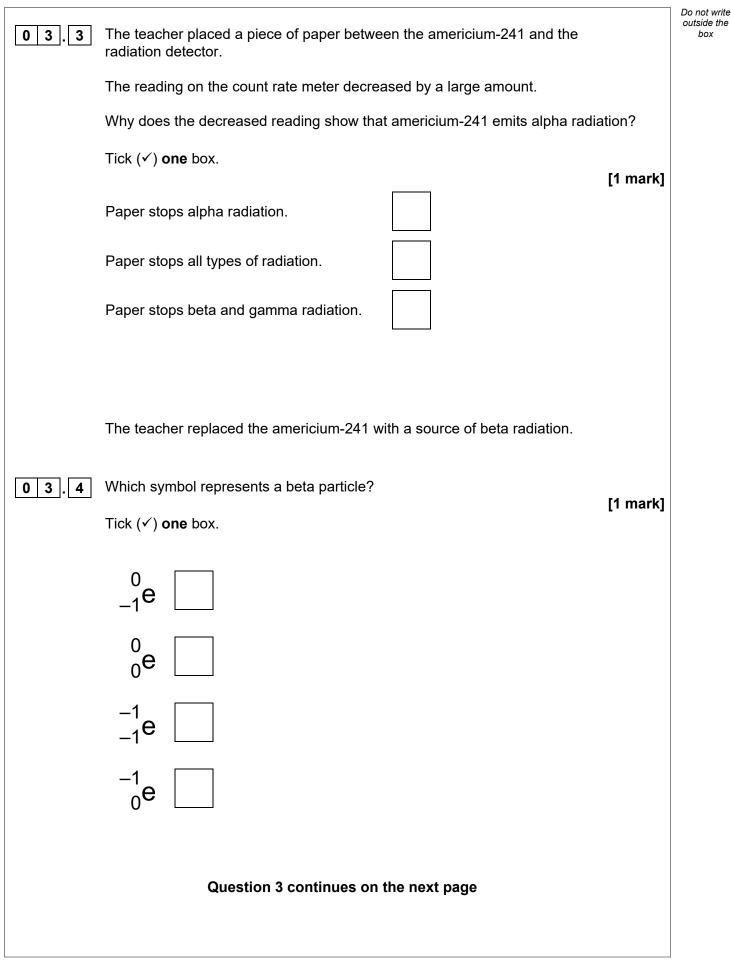


02.6	The weight of the lift and the counterweight stretch the cable by 0.015 m The cable acts like a spring with a spring constant of 880 000 N/m Calculate the elastic potential energy of the stretched cable. Use the equation: elastic potential energy = 0.5 × spring constant × (extension) ² [2 marks]	Do not write outside the box
02.7	Elastic potential energy = J A lift system using a counterweight is more efficient than a lift system that does not use a counterweight. How does having a more efficient system affect the energy transferred by the motor? [1 mark] Tick (<) one box. Less energy is transferred. The same amount of energy is transferred. More energy is transferred.	11
	Turn over for the next question	







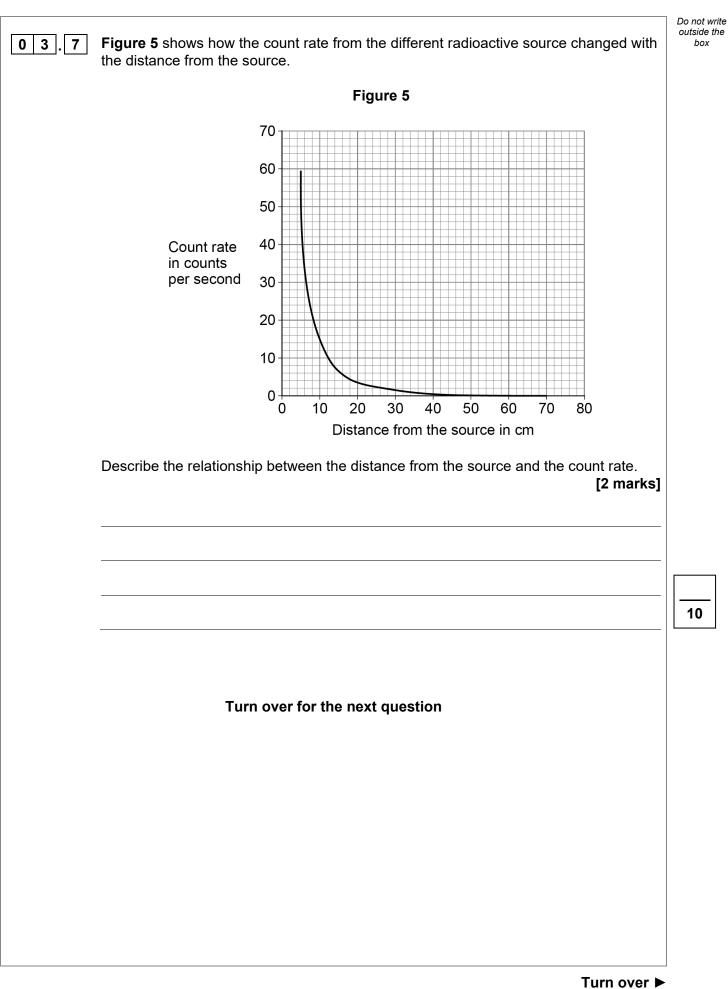




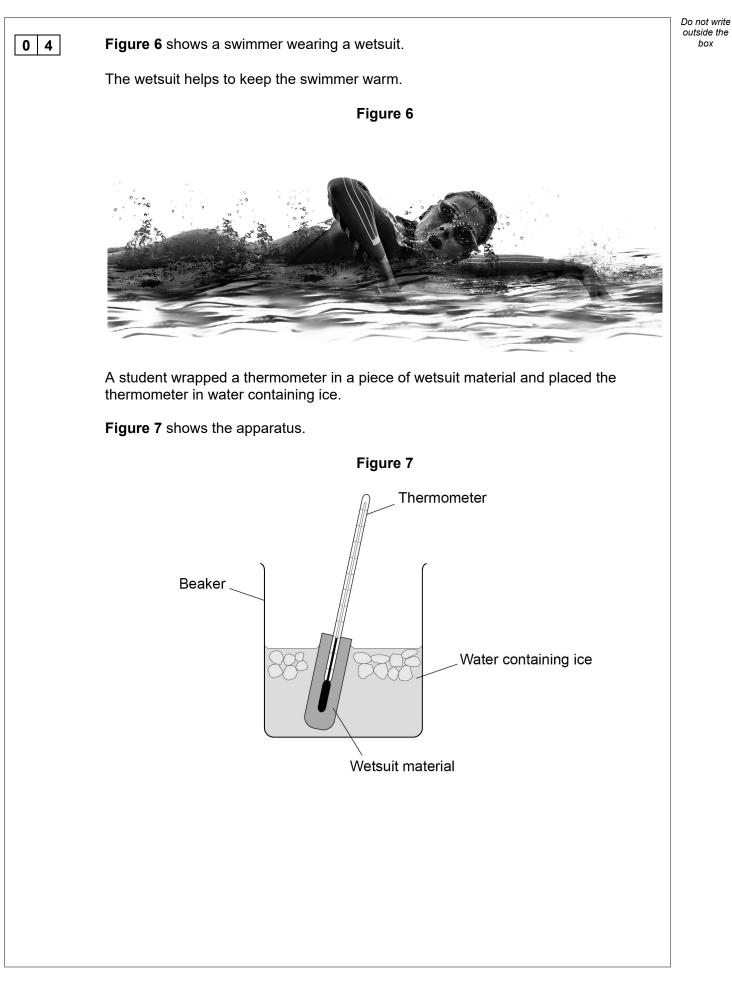
IB/M/Jun22/8464/P/1F

0 3.5	The count rate from the sour	ce was 119 ± 7 counts pe	er second.	Do not write outside the box
	Calculate the smallest count	rate this could have beer	ו. [1 m	ark]
	Smallest coun	t rate =	counts per seco	ond
	A teacher investigated how the the detector affects the count	ne distance between a di t rate.	fferent radioactive source and	d
03.6	Draw one line from each type	e of variable to the descri	ption. [3 ma	rks]
	Type of variable		Description	
			Count rate	
	Control variable			
			Distance between the source and detector	
	Dependent variable			
			Radioactive source	
	Independent variable			
			Time	











0 4.1	After 30 seconds in the water the temperature of the thermometer had decreased by 7.5 $^{\circ}\mathrm{C}$		Do not write outside the box
	Calculate the average decrease in temperature each second.	[2 marks]	
	Average decrease in temperature each second =	°C	
	Question 4 continues on the next page		



Turn over ►

The student recorded the temperature of the thermometer after 30 seconds for four materials. Each piece of material was the same size and thickness.

In each test the starting temperature of the thermometer was 21.0 °C

Table 2 shows the results.

Table 2	
---------	--

Material	W	х	Y	Z
Temperature in °C	13.5	8.0	16.0	12.0

04.2

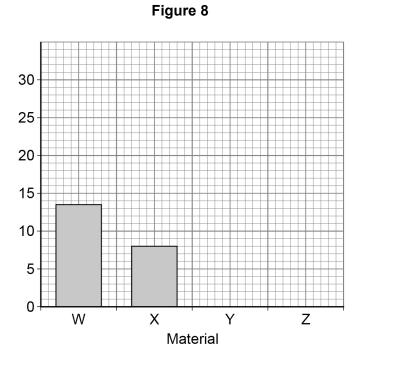
Complete Figure 8 using the data in Table 2.

You should:

- label the y-axis
- draw the bars for materials Y and Z.

[2 marks]

Do not write outside the





04.3	Which material is the best thermal insulator?	Do not write outside the box
	Give a reason for your answer.	
	[2 marks] Tick (✓) one box.	
	w x y z	
	Reason	
04.4	The student tested a new material with a greater thermal conductivity than material Z. The piece of new material was the same size and thickness as the piece of material Z. What was the temperature of the thermometer after 30 seconds? [1 mark] Tick (✓) one box. Less than 12.0 °C Exactly 12.0 °C Greater than 12.0 °C	
	Question 4 continues on the next page	



Turn over 🕨

0 4 . 5	During the investigation 0.0150 kg of the ice melted. The temperature of the water and ice did not change.	Do not write outside the box
	specific latent heat of fusion of ice = 334 000 J/kg	
	Calculate the energy needed to melt the ice.	
	Use the equation:	
	energy to melt the ice = mass × specific latent heat [2 marks]	
	Energy needed to melt the ice = J	
	The student wanted to determine the density of a wetsuit material.	

The student measured the length of one side of a cube of wetsuit material with:

- a micrometer
- a ruler.

Table 3 shows the results.

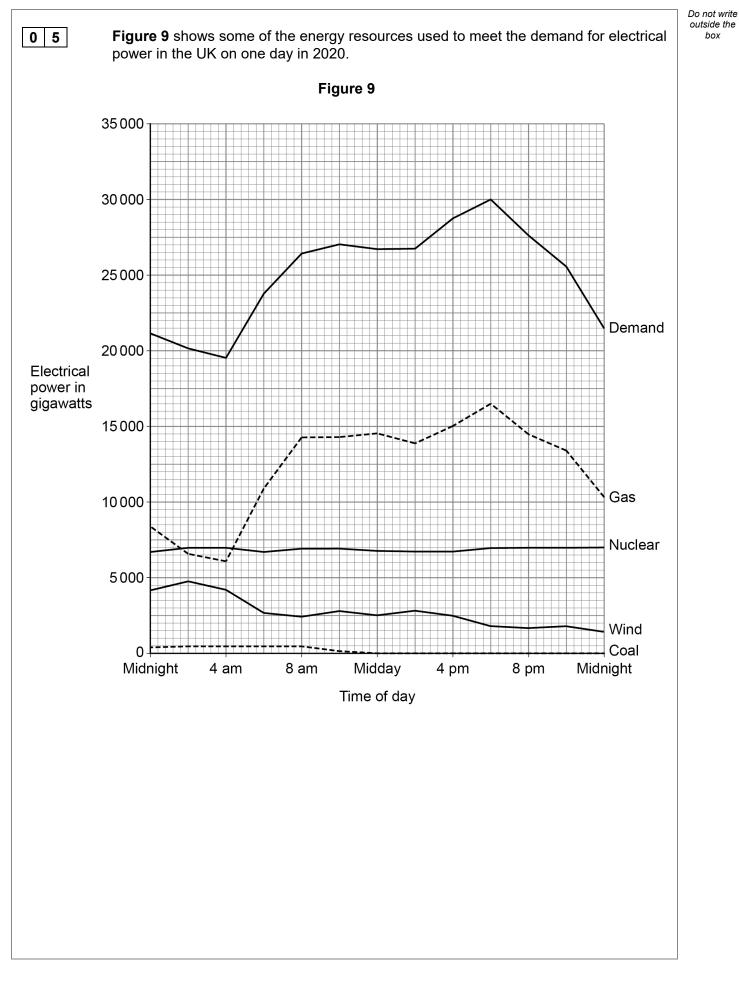
Table 3

	Length in cm			
Equipment	Measurement 1	Measurement 2	Measurement 3	
Micrometer	0.581	0.557	0.576	
Ruler	0.6	0.6	0.6	



04.6	Complete the sentence	e.		Do ou
	Choose the answer fro	om the box.		[1 mark]
	calibration	precision	reproducibility	resolution
	The results show that		er the micrometer has a	higher
	Use the Physics Equa	tions Sheet to answ	er questions 04.7 and 0 4	4.8.
04.7	Write down the equation	on that links density	(ρ), mass (<i>m</i>) and volun	ne (<i>V</i>). [1 mark]
04.8	The student calculated	d the volume of the o	cube of wetsuit material	to be 0.186 cm ³
	The density of the cub	e was 0.300 g/cm³		
	Calculate the mass of	the cube.		
	Give your answer in g	rams.		[3 marks]
			Mass =	g








0 5.1	The maximum demand for electrical power on that day was at 6 pm.	Do not write outside the box
	Determine the percentage of the maximum demand for electrical power that was generated using gas.	
	[3 marks]	
	Percentage = %	
0 5.2	The UK government wants to reduce carbon emissions as much as possible.	
	Which energy resources need to be used less to achieve this? [1 mark]	
	Tick (✓) one box.	
	Coal and gas	
	Gas and nuclear	
	Wind and coal	
	Wind and nuclear	
	Question 5 continues on the next page	

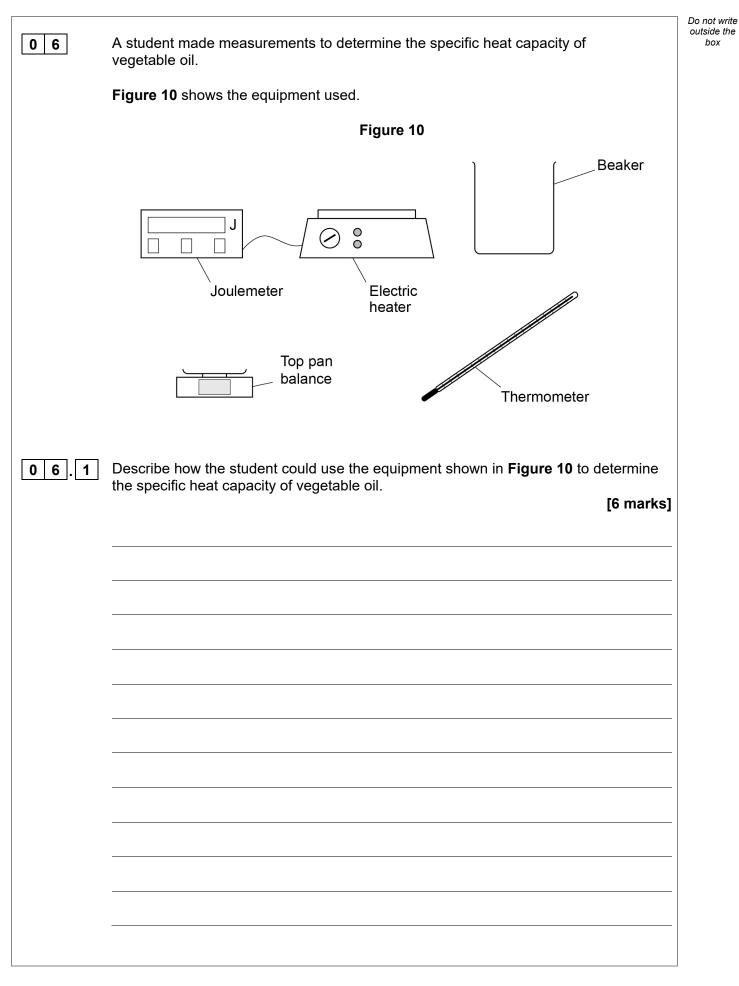


Turn over ►

	A network of transformers and transmission cables transfers electrical power from power stations to consumers.	Do not write outside the box
0 5.3	What is this network called? [1 mark]	
0 5.4	Explain how using step-up transformers makes the network efficient. [3 marks]	
		8









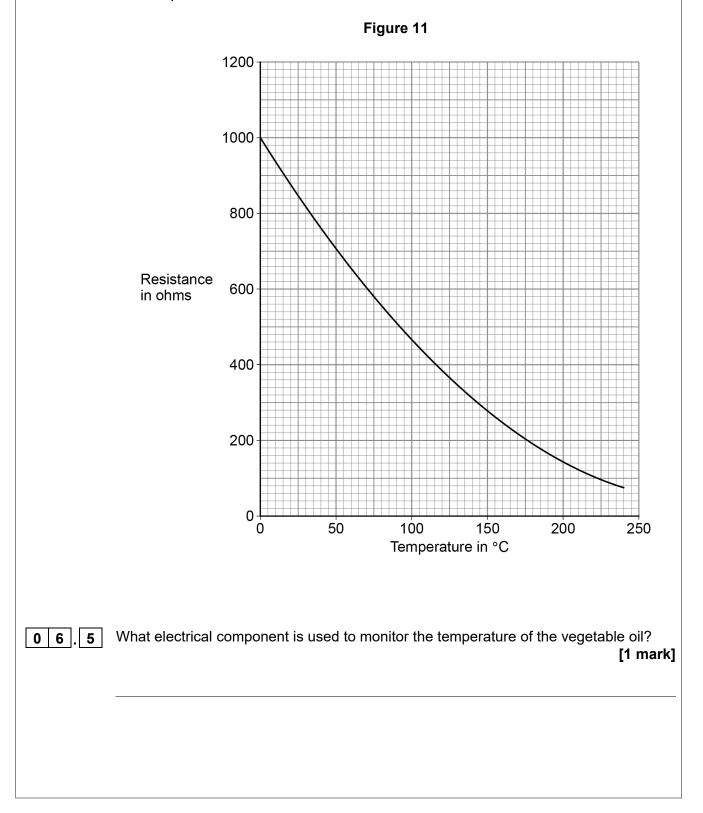
06.2	Give one risk when using the equipment in Figure 10 . [1 mark]	Do not write outside the box
	A different student did not have a joulemeter and calculated the energy transferred by the electric heater.	
	Use the Physics Equations Sheet to answer questions 06.3 and 06.4 .	
06.3	Write down the equation linking energy transferred (E), power (P) and time (t). [1 mark]	
0 6.4	The electric heater had a power output of 50 watts.	
	Calculate the time taken for the electric element to transfer 4750 joules of energy to the vegetable oil. [3 marks]	
	Time taken =s	
	Question 6 continues on the next page	



In a deep fryer, vegetable oil is heated by an electric heating element. Food is then cooked in the hot vegetable oil.

The deep fryer contains an electrical component to monitor the temperature of the vegetable oil.

Figure 11 shows how the resistance of this electrical component changes with temperature.



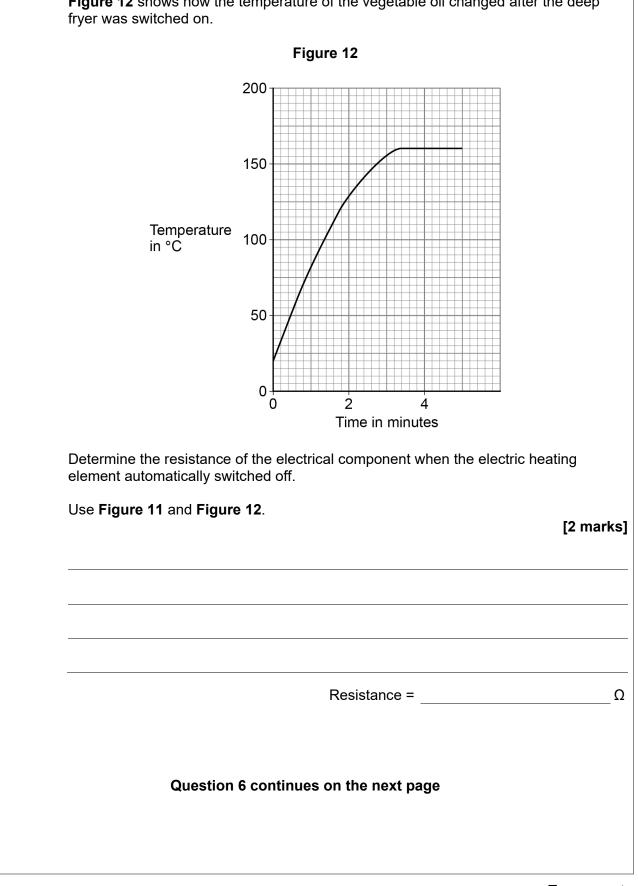


Do not write outside the



The electric heating element in the deep fryer automatically switches off when the vegetable oil reaches a certain temperature.

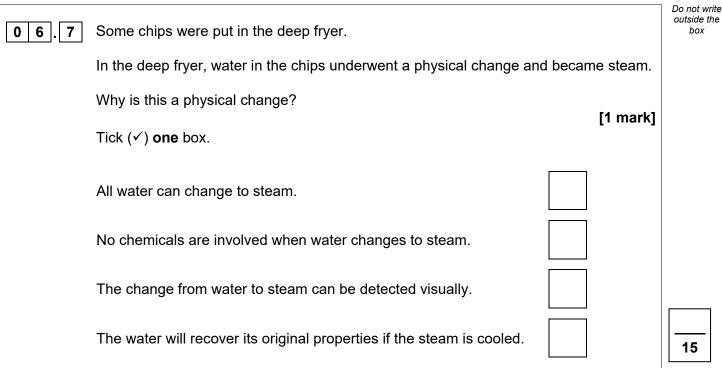
Figure 12 shows how the temperature of the vegetable oil changed after the deep fryer was switched on.





Turn over ►


Do not write outside the



END OF QUESTIONS



15





Question number	Additional page, if required. Write the question numbers in the left-hand margin.



Question number	Additional page, if required. Write the question numbers in the left-hand margin.




Question number	Additional page, if required. Write the question numbers in the left-hand margin.



Question number	Additional page, if required. Write the question numbers in the left-hand margin.





Permission to reproduce all copyright material has been applied for. In some cases, efforts to contact copyright-holders may have been unsuccessful and AQA will be happy to rectify any omissions of acknowledgements. If you have any queries please contact the Copyright Team.

Copyright $\ensuremath{\mathbb{C}}$ 2022 AQA and its licensors. All rights reserved.





IB/M/Jun22/8464/P/1F