

Please write clearly in	า block capitals.
Centre number	Candidate number
Surname	
Forename(s)	
Candidate signature	I declare this is my own work.

GCSE COMBINED SCIENCE: TRILOGY



Higher Tier Physics Paper 1H

Time allowed: 1 hour 15 minutes

Materials

For this paper you must have:

- a ruler
- a scientific calculator
- the Physics Equations Sheet (enclosed).

Instructions

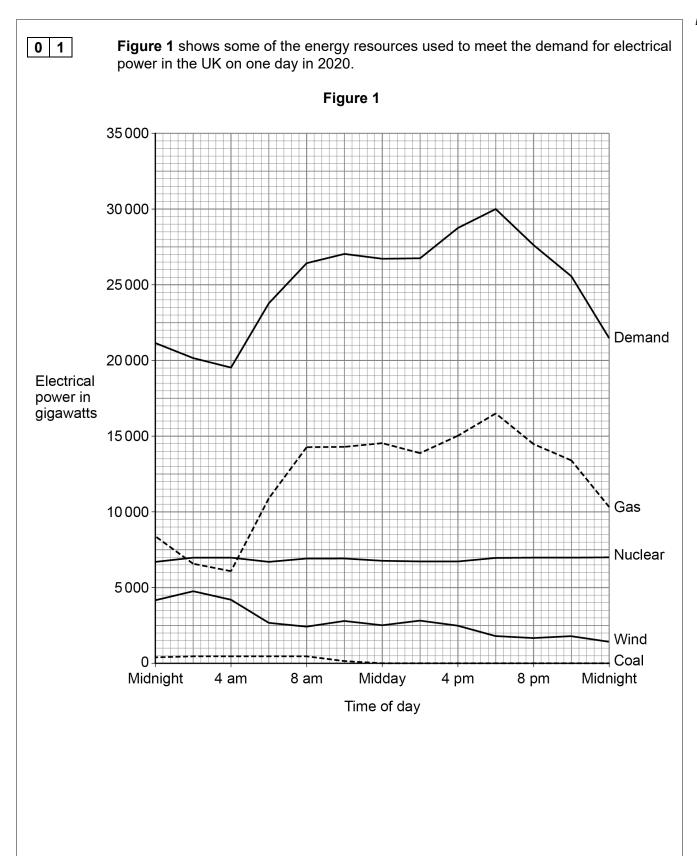
- Use black ink or black ball-point pen.
- Pencil should be used for drawing.
- Fill in the boxes at the top of this page.
- Answer all questions in the spaces provided.
- If you need extra space for your answer(s), use the lined pages at the end of this book. Write the question number against your answer(s).
- Do all rough work in this book. Cross through any work you do not want to be marked
- In all calculations, show clearly how you work out your answer.

Information

- The maximum mark for this paper is 70.
- The marks for questions are shown in brackets.
- You are expected to use a calculator where appropriate.
- You are reminded of the need for good English and clear presentation in your answers.

For Examiner's Use		
Question	Mark	
1		
2		
3		
4		
5		
6		
TOTAL		







0 1.1	The maximum demand for electrical power on that day was at 6 pm.			
	Determine the percentage of the maximum demand for electrical power that was generated using gas.			
		3 marks]		
	Percentage =	%		
0 1 . 2	The UK government wants to reduce carbon emissions as much as possible.			
	Which energy resources need to be used less to achieve this?			
	Tick (✓) one box.	[1 mark]		
	Coal and gas			
	Gas and nuclear			
	Wind and coal			
	Wind and nuclear			
	Question 1 continues on the next page			



Do not write outside the box

	A network of transformers and transmission cables transfers electrical popower stations to consumers.	wer from
0 1.3	What is this network called?	[1 mark]
0 1.4	Explain how using step-up transformers makes the network efficient.	[3 marks]



Turn over for the next question DO NOT WRITE ON THIS PAGE ANSWER IN THE SPACES PROVIDED

Turn over ▶

Do not write outside the



0 2 A student made measurements to determine the specific heat capacity of vegetable oil. Figure 2 shows the equipment used. Figure 2 Beaker Joulemeter **Electric** heater Top pan balance **Thermometer** Describe how the student could use the equipment shown in Figure 2 to determine 0 2 the specific heat capacity of vegetable oil. [6 marks]



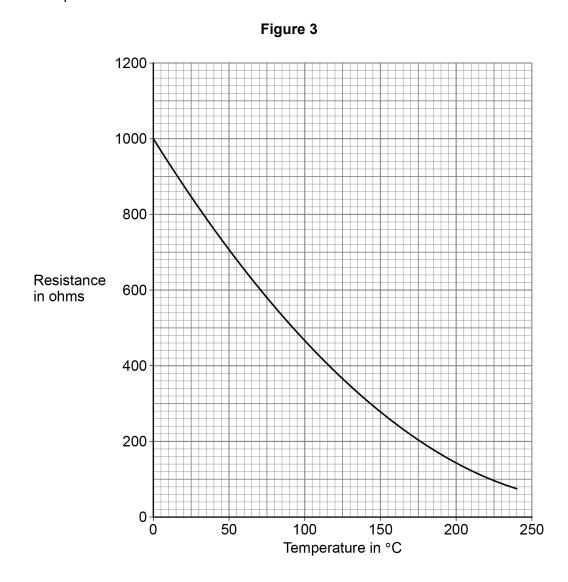
0 2.2	Give one risk when using the equipment in Figure 2 . [1 mark]
	,
	A different student did not have a joulemeter and calculated the energy transferred by the electric heater.
	Use the Physics Equations Sheet to answer questions 02.3 and 02.4 .
0 2.3	Write down the equation linking energy transferred (<i>E</i>), power (<i>P</i>) and time (<i>t</i>). [1 mark]
0 2.4	The electric heater had a power output of 50 watts.
	Calculate the time taken for the electric element to transfer 4750 joules of energy to the vegetable oil.
	[3 marks]
	Time taken = s
	Question 2 continues on the next page

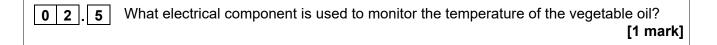


In a deep fryer, vegetable oil is heated by an electric heating element. Food is then cooked in the hot vegetable oil.

The deep fryer contains an electrical component to monitor the temperature of the vegetable oil.

Figure 3 shows how the resistance of this electrical component changes with temperature.





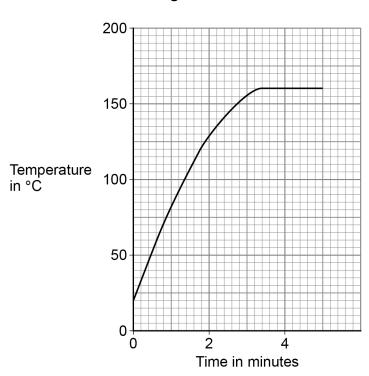


0 2 . 6

The electric heating element in the deep fryer automatically switches off when the vegetable oil reaches a certain temperature.

Figure 4 shows how the temperature of the vegetable oil changed after the deep fryer was switched on.

Figure 4



Determine the resistance of the electrical component when the electric heating element automatically switched off.

Use	Figure	3 and	Figure	4.
-----	--------	-------	--------	----

[2 marks]

Resistance =

Question 2 continues on the next page



0 2 . 7	Some chips were put in the deep fryer.	Do not write outside the box		
0 2 . 7	In the deep fryer, water in the chips underwent a physical change and became steam.			
	Why is this a physical change?			
	[1 ma Tick (✓) one box.	rk]		
	All water can change to steam.			
	No chemicals are involved when water changes to steam.			
	The change from water to steam can be detected visually.			
	The water will recover its original properties if the steam is cooled	15		



Turn over for the next question DO NOT WRITE ON THIS PAGE ANSWER IN THE SPACES PROVIDED

Turn over ▶

Do not write outside the

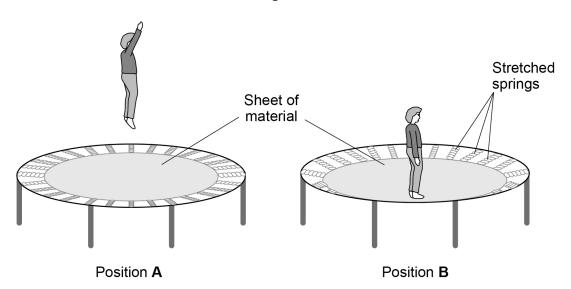


0 3

A trampoline is made from a sheet of material held in place by stretched springs.

Figure 5 shows a child on a trampoline.

Figure 5





Do not write outside the

0 3 . 1	Position A shows the child's maximum height above the trampoline.	
	Position ${\bf B}$ shows the lowest position reached by the child when landing on the trampoline.	
	Describe the changes to the stores of energy of the:	
	• child	
	• springs	
	• surroundings	
	as the child moves from position A to position B .	[4 marks]
	Child	
	Springs	
	Surroundings	

Question 3 continues on the next page



0 3 . 2	When the child is at position A , each trampoline spring is stretched by 0.056 m			
	The elastic potential energy of each spring is 4.9 J			
	When the child is at position ${\bf B}$, the elastic potential energy of each spring increases to 8.1 J			
	Calculate the extension of each spring when the child is at position B .			
	Use the Physics Equations Sheet.	[5 marks]		
	Extension =	m		
0 3.3	As the child bounces on the trampoline the child does work.			
	What is the work done by the child equal to?	[4 mauk]		
	Tick (✓) one box.	[1 mark]		
	The average force applied by the child			
	The maximum force applied by the child			
	The total energy store of the child			
	The total energy transferred by the child		10	



Do not write outside the Turn over for the next question DO NOT WRITE ON THIS PAGE ANSWER IN THE SPACES PROVIDED



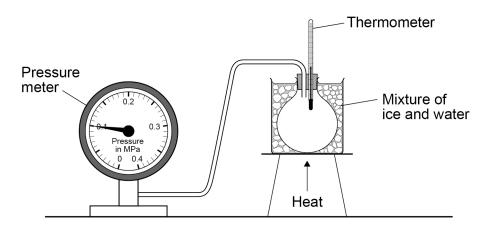
0 4

A student investigated how the pressure of a gas depends on its temperature.

The volume of the gas did **not** change.

Figure 6 shows the equipment used.

Figure 6



0 4 . 1	Pressure is sometimes measured in units called atmospheres.	
	1 atmosphere is 10 ⁵ pascals (Pa).	
	What is 1 atmosphere in kilopascals (kPa)?	[1 mark]

1 atmosphere =

kPa

0 4 2 The student took four pressure readings for each temperature.

Table 1 shows the pressure readings when the temperature was 50.0 °C

Table 1

Tomporature in °C	Pressure in MPa			
Temperature in °C	1	2	3	4
50.0	0.115	0.120	0.121	0.116

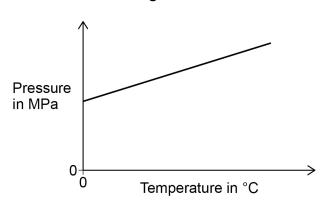
Calculate the uncertainty in the mean pressure.

[2 marks]

Uncertainty = ± _____ MPa

0 4 . 3 Figure 7 shows a sketch graph of the results.

Figure 7



The student said that as the temperature increases the pressure increases.

Give a better description of the relationship between temperature and pressure.

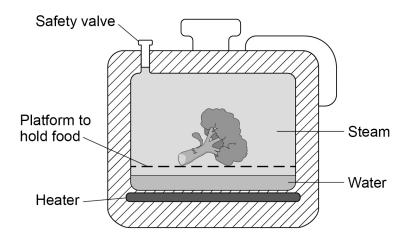
[1 mark]



A pressure cooker is a sealed pot that uses steam to cook food.

Figure 8 shows a pressure cooker.

Figure 8



- **0 4 . 4** When the water in the pressure cooker starts to boil:
 - the amount of steam in the pressure cooker increases
 - the temperature of the steam increases above 100 °C

Explain why these changes make the pressure in the cooker increase.



[5 marks]

0 4 . 5	If the pressure inside the pressure cooker becomes greater than 200 kPa then some of the steam is released through the safety valve.	Do not write outside the box
	The released steam expands as it moves into the atmosphere.	
	Explain how a change in density of the steam is caused by a change in the arrangement of particles in the steam as it is released.	
	[3 marks]	
		12

Turn over for the next question



0 5

The camera in a mobile phone uses an LED to provide light when taking a photograph.

A student investigated how the potential difference across an LED varies with the current in it.

Figure 9 shows the circuit used.

Figure 9

0 5.1	The student closed the switch. The voltmeter gave a reading of 5.0 V
	The ammeter gave a reading of 0 mA
	The LED did not emit any light.
	Explain how the student should have changed the circuit to make the LED emit light. [2 marks]



0 5 . 2	The student changed the circuit so that the LED emitted light.
	The current in the circuit was 290 mA
	The power of the LED was 0.98 W
	Calculate the potential difference across the LED.
	Use the Physics Equations Sheet.
	Give your answer to 2 significant figures. [5 marks]
	Potential difference (2 significant figures) =V
	Question 5 continues on the next page





A traditional camera uses a flash unit to provide light.

Figure 10 shows a flash unit on a traditional camera.

Figure 10



0 5.3	The flash unit emits light from xenon gas in a fluorescent tul	be.	
	What happens when a xenon atom emits light?		[1 mark]
	Tick (✓) one box.		
	Electrons in the atom fall to a lower energy level.		
	Electrons in the atom move to a higher energy level.		
	Electrons leave the atom, causing ionisation.		
	Electrons transfer to the atom from the electrical circuit.		



14

0 5.4	When the flash unit is used there is a mean potential difference of 200 V across the fluorescent tube.
	The flash of light lasts for 2.8×10^{-4} s
	1.4 J of energy is transferred.
	Calculate the mean current.
	Use the Physics Equations Sheet. [6 marks]
	Mean current = A

Turn over for the next question

0 6	A smoke detector contains a source of alpha radiation in a plastic case.	
0 6.1	A source of beta radiation in a smoke detector would be more hazardous than a source of alpha radiation.	
	Explain why.	narks]
	[2 II	iiai kej
0 6 . 2	Actinium (Ac) is one source of alpha radiation.	
	An actinium (Ac) nucleus emits an alpha particle (α) and turns into a francium (Fr) nucleus.	
	This can be represented as:	
	${}_{Z}^{A}Ac \longrightarrow {}_{87}^{223}Fr + \alpha$	
	Determine the values of A and Z . [2 n	narks]
	A =	
	Z =	

Do not write outside the

0 6 . 3

A teacher wanted to find out what nuclear radiation is emitted from a source.

The teacher placed different barriers between the source and a detector.

The teacher recorded the count for 30 seconds after each barrier was put in place.

Table 2 shows the results.

Table 2

Barrier	Thickness in millimetres	Count after 30 seconds
None		985
Paper	0.1	149
Aluminium	5.0	0
Lead	20.0	0

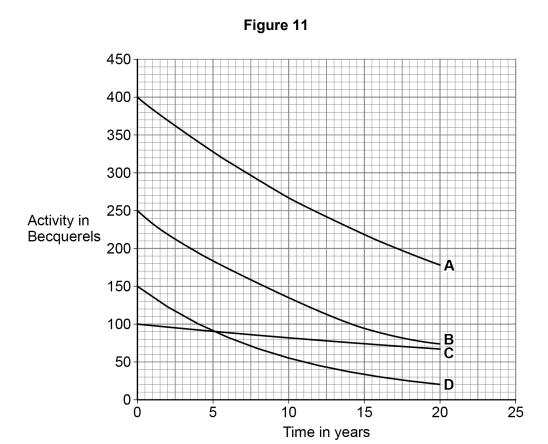
[4 marks]

Question 6 continues on the next page



0 6 . 4

Figure 11 shows how the activity of four different radioactive isotopes, $\bf A$, $\bf B$, $\bf C$ and $\bf D$, changes over time.

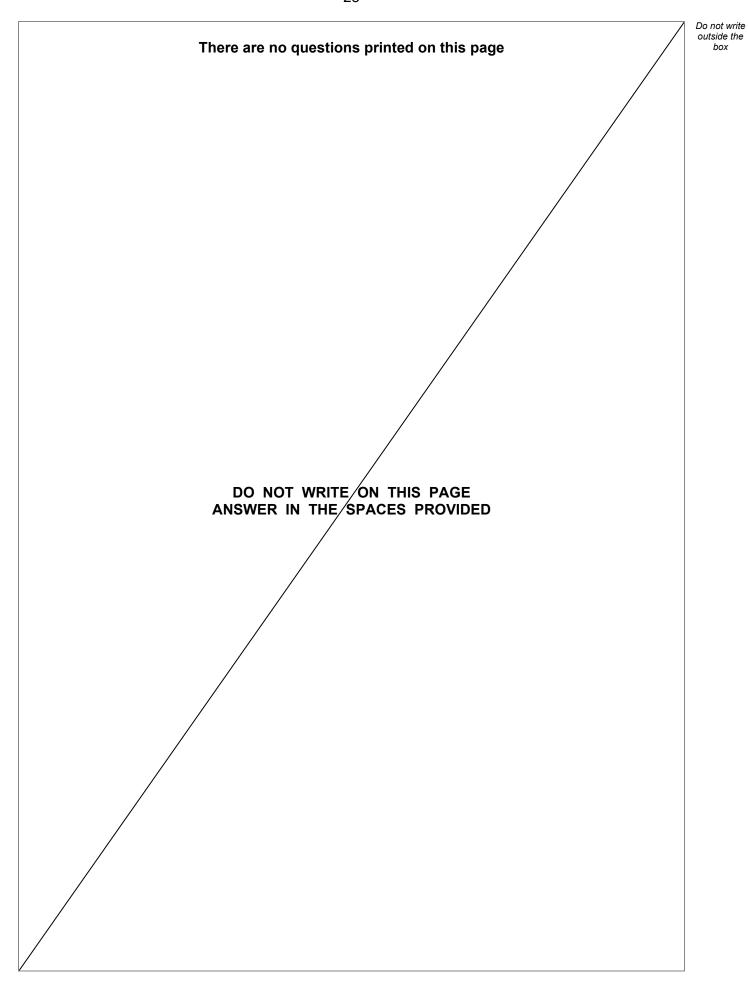




Do not write outside the box

Explain your answer.	[:
Least stable	Most stable
Explanation	
END OF	QUESTIONS







Question number	Additional page, if required. Write the question numbers in the left-hand margin.



Question number	Additional page, if required. Write the question numbers in the left-hand margin.



Question number	Additional page, if required. Write the question numbers in the left-hand margin.



There are no questions printed on this page

Do not write outside the box

DO NOT WRITE ON THIS PAGE ANSWER IN THE SPACES PROVIDED

Copyright information

For confidentiality purposes, all acknowledgements of third-party copyright material are published in a separate booklet. This booklet is published after each live examination series and is available for free download from www.aqa.org.uk.

Permission to reproduce all copyright material has been applied for. In some cases, efforts to contact copyright-holders may have been unsuccessful and AQA will be happy to rectify any omissions of acknowledgements. If you have any queries please contact the Copyright Team.

Copyright © 2022 AQA and its licensors. All rights reserved.





IB/M/Jun22/8464/P/1H